

MONTHLY UPDATE APRIL 2024

About the Strategy

The Strategy is designed for First Home Buyers and aims to provide stable investment returns through exposure to mostly income assets, but also invests in growth assets. The portfolio is actively managed and includes fixed interest, Australasian equities and international equities, infrastructure, and cash. The Strategy is biased to investments that target a low-carbon economy and can contribute to a more sustainable future.

STRATEGY OBJECTIVE

To deliver returns exceeding the CPI by 2.25% per annum before fees and tax, over a suggested investment timeframe of 1+ years.

As At 30/4/2024	1 Month (%)	3 Month (%)	6 Month (%)	1 Year (%)	3 Year (% p.a.)
Strategy return*	-0.76	0.65	5.09	4.17	-
Strategy Objective**	-	1.19	2.24	6.27	-

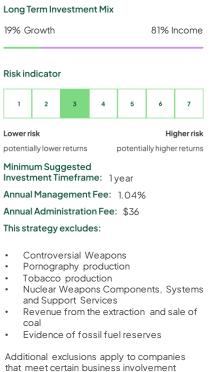
*Strategy returns are after fees, before taxes and are derived from the returns of the funds into which the strategy invests. Strategy returns are calculated based on the target allocation to underlying funds.

**Strategy objective is CPI+2.25%. Latest CPI is used, as at 31 March 2024.

TOP 10 STRATEGY HOLDINGS

As At 30/4/2024	Asset Class	% Weight
MUFG Bank NZ	NZ Fixed Interest	2.33
Westpac	Cash	2.14
Kiwibank	NZ Fixed Interest	1.91
ASB	Cash	1.88
Rabobank NZ	NZ Fixed Interest	1.76
New Zealand Government	NZ Fixed Interest	1.71
Westpac	Cash	1.70
New Zealand Government	NZ Fixed Interest	1.68
NZLocal Govt Funding Agency	NZ Fixed Interest	1.68
European Investment Bank	Global Fixed Interest	1.36

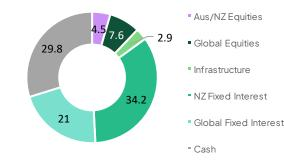
STRATEGY INFORMATION



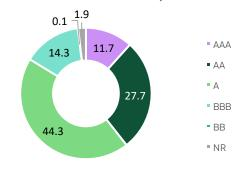
that meet certain business involvement criteria, subject to revenue thresholds.

For more information on exclusions, please read the Aurora Statement of Investment Policy and Objectives.

ASSET ALLOCATION (% PORTFOLIO)



CREDIT RISK COMPOSITION (% INCOME ASSETS)

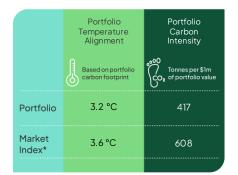




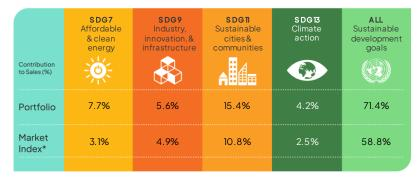


We monitor the climate impact of the investments in the portfolio through carbon metrics, such as the temperature alignment. We also monitor how much of the portfolio is aligned with the UN's Sustainable Development Goals (SDGs), based on annual sales of the underlying companies. We prioritise the 4 SDG's that we regard as most relevant to the climate and environment. These metrics are applied on the equity and listed infrastructure components of the portfolio.

CARBON IN THE PORTFOLIO



CONTRIBUTION TO THE UNITED NATIONS SDGs



urora

Capital

Click for more information about temperature alignment, carbon intensity, and sustainable development goals.

*MSCI All Country World Index (ACWI) is used.

SOURCE



SOURCE



OUR CHIEF INVESTMENT OFFICER

Aurora is a proud member of the following:



Sean Henaghan

Adiorals a produ member of the following







More information

Before you decide to invest, please read the Product Disclosure Statement (PDS) and speak to your financial adviser.

DISCLAIMER

This publication is a summary accompanying the Product Disclosure Statement (PDS) for the Aurora KiwiSaver Scheme (Scheme) and the Aurora Conservative Fund, Aurora Future Focused Fund, and Aurora Growth Fund (Funds). It is not an offer, recommendation, or invitation to purchase units in the Funds. The information provided is based on reliable sources, but Aurora and its affiliates do not guarantee its accuracy or completeness. Any reliance on this information is at your own risk. The opinions expressed are current at the time of this publication and may change without notice. This disclaimer also applies to FundRock and any entity distributing this publication. This information is not intended as financial advice, and individual investment advice should be sought from a qualified professional. Past performance is not indicative of future results, and investment capital may be subject to loss. Reproduction of this document without permission is prohibited. FundRock is the issuer and manager of the Scheme, while Aurora is the investment manager.

